Features/Benefits

- Illuminated versions available
- Multiple actuator and termination styles
- Robust design
- Custom version upon request
- RoHS compliant

Specifications

Typical Applications

Appliances

- Office equipment
- · Computers and peripherals
- Off-road vehicles
- Industrial machines
- HVAC units
- Transportation



Materials

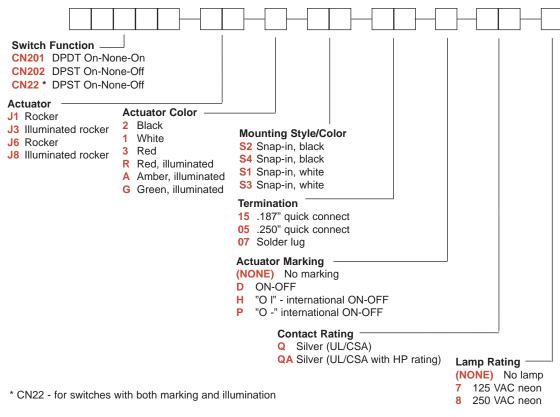
CONTACT RATING: UL/CSA: 16 AMPS @ 125 VAC, 1/8 HP; 10 AMPS @ 250 VAC, 1/3 HP. ELECTRICAL LIFE: 10,000 make and break cycles at full load. INSULATION RESISTANCE: $10^8 \Omega$ min. DIELECTRIC STRENGTH: 1,500 VRMS @ sea level. OPERATING TEMPERATURE: -20°C to +85°C

HOUSING AND ACTUATOR: 6/6 nylon (UL94V-2), black, matte finish. ILLUMINATED ACTUATOR: Polycarbonate, matte finish. CENTER CONTACTS: Silver plated, copper alloy. END CONTACTS: Silver plated AgSu0₂ln0₃. ALL TERMINALS: Silver plated, copper alloy.

Note: Specifications and materials listed above are for switches with standard options. For information on specific and custom switches, consult Customer Service Center.

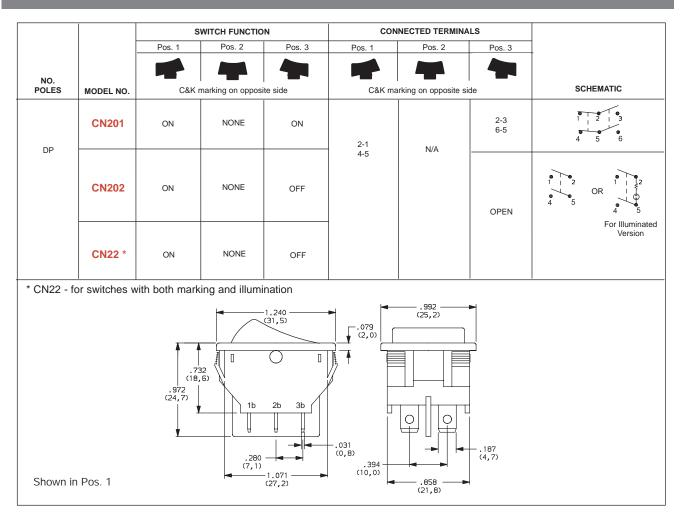
Build-A-Switch

To order, simply select desired option from each category and place in the appropriate box. Available options are shown and described on pages H–99 through H–101. For additional options not shown in catalog, consult Customer Service Center.

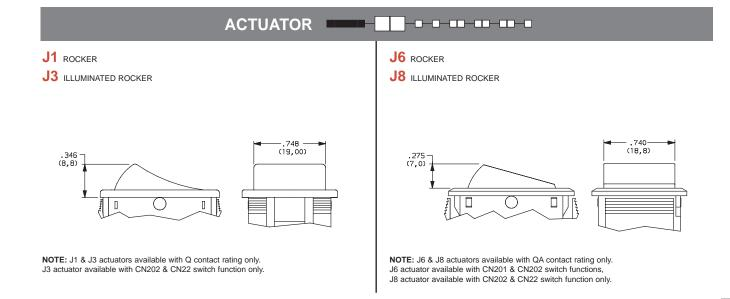








SWITCH FUNCTION





Dimensions are shown: Inch (mm)

Third Angle



ACTUATOR COLOR -0-00-00-00-0

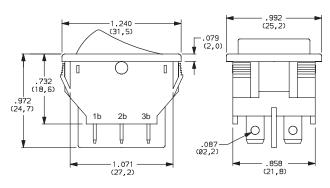
OPTION CODE	ACTUATOR COLOR	
2	BLACK	
1	WHITE	
3	RED	
R	RED, ILLUMINATED	
Α	AMBER, ILLUMINATED	
G	GREEN, ILLUMINATED	

MOUNTING STYLE/COLOR -----

S2 SNAP-IN, BLACK

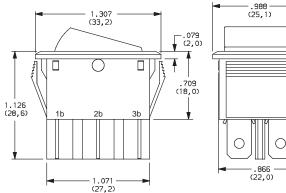
S1 SNAP-IN, WHITE





NOTE: Available with 15 termination and Q contact rating only.

Shown in Pos. 1



NOTE: Available with 05 termination and QA contact rating only.

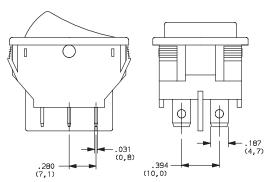
Shown in Pos. 1

PANEL THICKNESS	"X"	"Y"
0.030-0.049 (0,75-1,25)	1.190004 (30,2-0,1)	0.874+.004 (22,2+0,1)
0.049-0.079 (1,25-2,0)	1.197004 (30,4-0,1)	0.874+.004 (22,2+0,1)
0.079-0.118 (2,0-3,0)	1.213004 (30,8-0,1)	0.874+.004 (22,2+0,1)

'x'

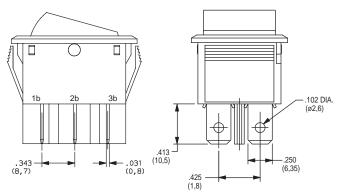
TERMINATION

15 .187" QUICK CONNECT



NOTE: Available with S1 & S2 mounting style and Q contact rating only. Shown in Pos. 1

05 .250" QUICK CONNECT



NOTE: Available with S3 & S4 mounting styles and QA contact rating, CN201 & CN202 switch functions only. Shown in Pos. 1

Third Angle Projection

Rocker



Dimensions are shown: Inch (mm) Specifications and dimensions subject to change



PANEL MOUNTING

07 SOLDER LUG				
(28.6) (28.6) (0.8) (10.9) (10.9) (10.9) (27.2) Shown in Pos. 1	$-\frac{709}{(18,0)}$			
NONE NO MARKING	D ON-OFF			
H o1	Po-			
	NOTE: Orientation of actuator marking and termina Shown in Pos. 1	als.		

CONTACT MATERIAL -0

OPTION CODE	CONTACT AND TERMINAL MATERIAL	RATINGS	
Q		POWER	16 AMPS @ 125 VAC; 10 AMPS @ 250 VAC (UL/CSA)
QA*	SILVER		16 AMPS @ 125 VAC, 1/8 HP @ 125 VAC; 10 AMPS @ 250 VAC, 1/3 HP @ 250 VAC (UL/CSA)

* Not available with CN203, CN205 & CN207 switch functions.

* Note: See Technical Data section of this catalog for RoHS compliant and compatible definitions and specifications.

LAMP RATING

(NONE) NO LAMP

- 7 125 VAC 33kΩ NEON
- 8 250 VAC 150kΩ NEON

GeK

NOTE: Lamp rating for J3 & J8 actuator options.





Rocker

